

# First Time Log-in on a Mobile Device (iPhone)

#### **Contents**

#### Overview

- 1. Set-up Kronos Mobile Application
- 2. Enter Log-in Credentials

## **Overview**

#### Overview

To gain an understanding on how to set-up the Kronos Application on iPhone and login to uTIME for the first time. The following information are required.


- uTime Application server
- UTOR Id
- UTOR Id password


## 1. Set-up Kronos Mobile Application

1. Download the **Kronos Mobile Application** from the app store.









- 3. Enter <a href="https://uoft.me/kronosmobile">https://uoft.me/kronosmobile</a>
- 4. Click Proceed


## 2. Enter Log-in Credentials





The home screen for different type of employee are as follows:

Timestamp employee



• Timestamp and hourly employee



### uTime Login

